Investigation on Pyroelectric Ceramic Temperature Sensors for Energy System Applications

# **Ricardo Martinez**

Department of Mechanical Engineering University of Texas at El Paso

Grant: FE0011235,HBCU/MI Project Manager: Richard Dunst Co-PI: Norman Love, Ph.D. PI: Yirong Lin, Ph.D.

# Agenda



- □ Introduction and Background
- Objectives
- Technical Approach
- Results
- □ Summary
- **Given Setup Work**




□ Temperature sensing is critical in modern power plants and energy systems

Higher efficiencies in energy conversion

Lower emission for near-zero emission power plants

Enhanced material systems safety



## Introduction



### Project Goal

Design, fabricate, and demonstrate a *low cost self-powered wireless* temperature sensor for energy system applications

#### **Expectation**

Provide a complete set of documentation for sensor manufacturing, testing and characterization

#### Benefit

Energy conversion areas where continuous temperature monitoring required to achieve higher performance



**Coal-Gasification Power Plant** 



Gas Turbine



**Oxy Fuel Combustion** 

# Introduction




### **Overview and Rationale**

#### □ Wired temperature sensors

- High cost materials required (Sapphire, laser)
- Complicated sensing systems lead to high cost and maintenance
- Typically require special coupling connection

#### □ Wireless temperature sensors

- Require built-in electronics
- High temperature limitation
- Complicated sensor design



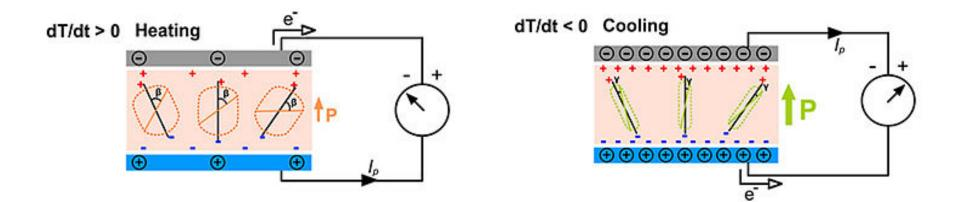




# Background



- Pyroelectric material is heated
  - Spontaneous polarization reduced through reduction of dipole moment
  - Quantity of bound charges at the electrodes decreases
  - This subsequent redistribution of charges results current flow through the external circuit
- Pyroelectric material is cooled
  - Spontaneous polarization increased
  - Current sign is reversed



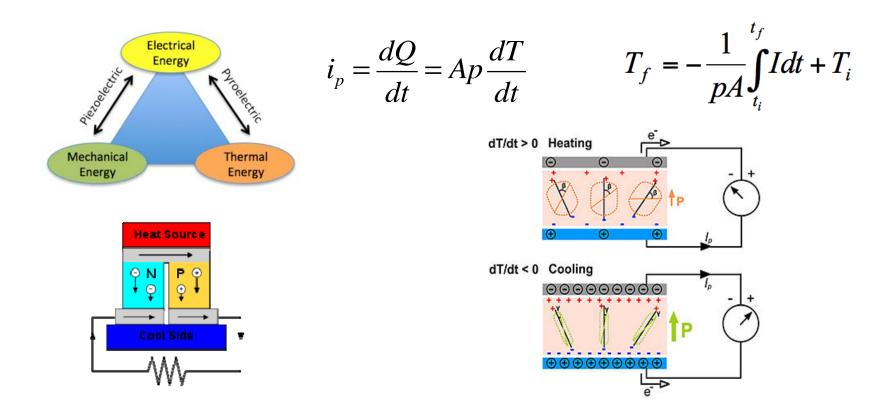
# Background



Coupling thermal energy and electrical energy

Different from thermoelectric, one piece

Current proportional to temperature change



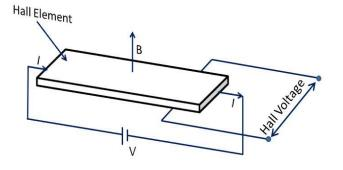
### Background

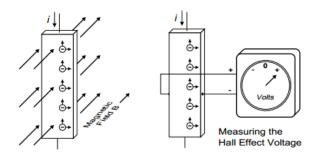
### **Sensing of Magnetic Field**

□ Hall Sensor

- A hall effect sensor is a 3 wired sensor with reference voltage, a ground and a signal terminal
- Hall effect sensor is a transducer that varies its output voltage in presence of magnetic field
- Current flowing through a conductor in magnetic field perpendicular to the current flow would generate voltage perpendicular to both current flow and magnetic field







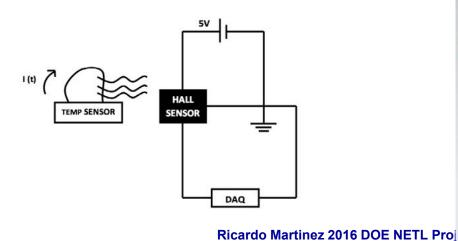



# Introduction



### **Project Concept**

- □ Low cost self-powered wireless temperature sensor
- Sensing mechanism is based on pyroelectric ceramic
- > Pyroelectric ceramic *generates current* upon temperature changes
- Generated current will be converted into *magnetic flux* by connecting the ceramic to an inductive coil and measured wirelessly by an *external receiving device*





# **Technical Approach**

### Sensing Method

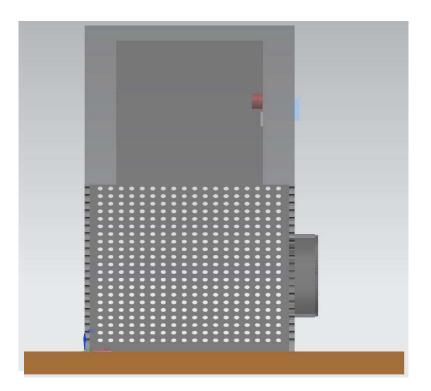
The relation between magnetic flux and current can be described as below

$$T(f) = \frac{1}{pA} \int_{t_o}^{t_f} I dt + T(0)$$

$$\varphi = \frac{\mu_0 NIA}{w}$$

□ Sensing device and processing unit

- Left side: wireless signal (Current induced magnetic flux) generated by sensor
- Right side: External receiver (Hall sensor) and Data acquisition unit









- 1. Determination of appropriate pyroelectric ceramics
- 2. Construct the wireless sensor system and demonstrate the wireless temperature sensing capability
- 3. Development of temperature sensor using pyroelectric properties of Lithium Niobate
  - Development of energy harvester using pyroelectric properties
- 4. Determine the wireless sensing performance in energy systems


# **Technical Approach**



### **Objective 1: Determination of appropriate pyroelectric ceramic**

### Pyroelectric materials include

- Crystal (Lithium Tantalate)
- Polymer (PVDF-Polyvinylidene Fluoride)
- Ceramic (Lithium Niobate)
- Biological materials
- Choice of pyroelectric materials depends on
  - Size & density
  - Availability and reliability
  - Maximum operation of temperature
  - Pyroelectric coefficient




Dimension (LiNbO <sub>3</sub> )	50.8×50.8 cm and 2 mm in thickness	
Density	4.65 g/cm <sup>3</sup>	
Curie Temperature	1142.3±0.7° C	
Dielectric Constant (@ 25º C (unclamped <500 KHz)	ε <sub>11</sub> = 85, ε <sub>33</sub> = 28.7	
Pyroelectric Coefficient (@ 25° C)	-8.3×10 <sup>-5</sup> C/ºCm <sup>2</sup>	
Piezoelectric Strain Coefficients (@25°C ×10 <sup>-12</sup> C/N)	d <sub>12</sub> = 69.2 d <sub>31</sub> =0.85	
	d <sub>22</sub> =20.8 d <sub>33</sub> =6.0	
Thermal Conductivity (@ 25° C)	10 <sup>-2</sup> cal/cm.sec.ºC	



Objective 2: **Construct the wireless sensor system** and demonstrate the wireless temperature sensing capability

5.0 mV/Gauss ratiometric linear analog commercial Hall sensor from Alegro Micro Systems



# **Technical Approach**





Objective 2: Construct the wireless sensor system and *demonstrate the wireless temperature sensing capability* 

#### Task

Magnetic Field Detection by Hall Effect Sensor

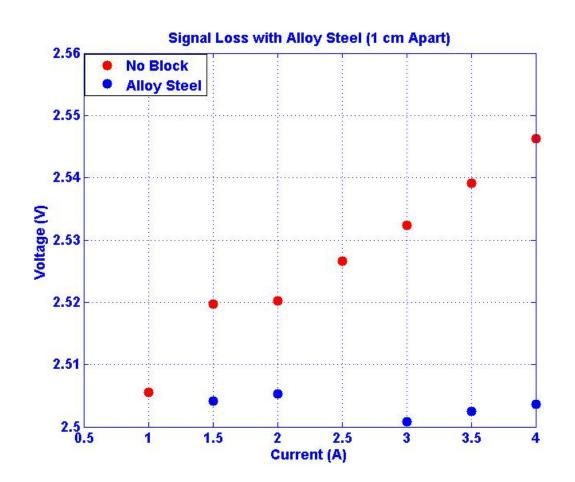
- Through Distances
- Through Material Blocks








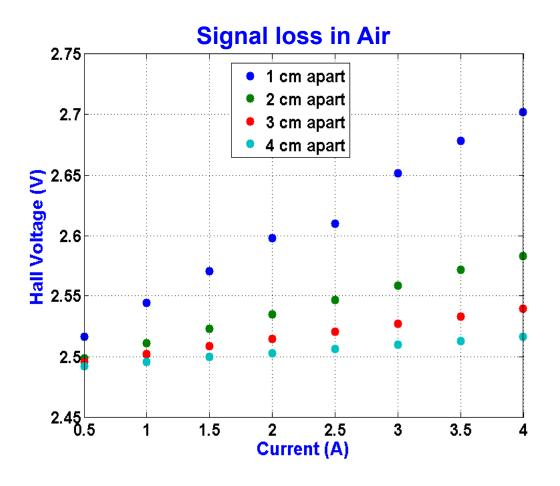
#### **Signal Loss with Various Materials**






#### □ Current supplied to winded coil from external power supply

#### **Signal Loss for Various Distances**





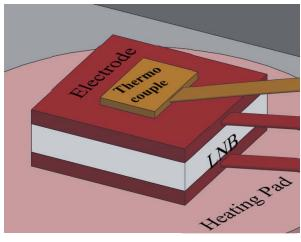
#### □ Current supplied to winded coil from external power supply



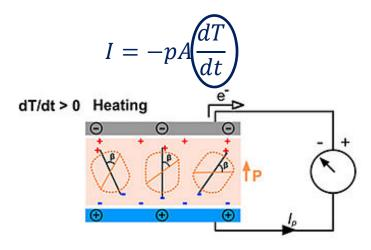
# **Technical Approach**

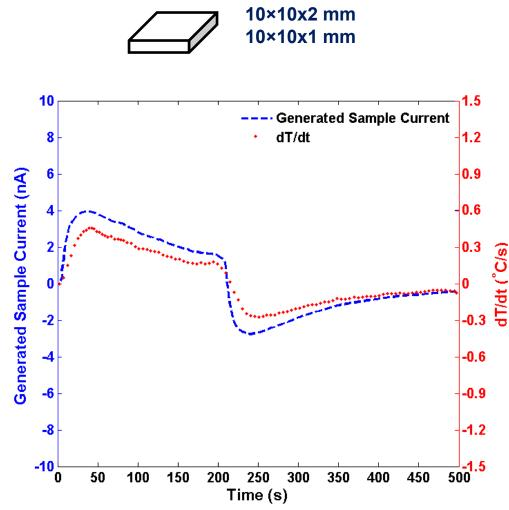


Objective 3: Development of temperature sensor using pyroelectric properties of Lithium Niobate



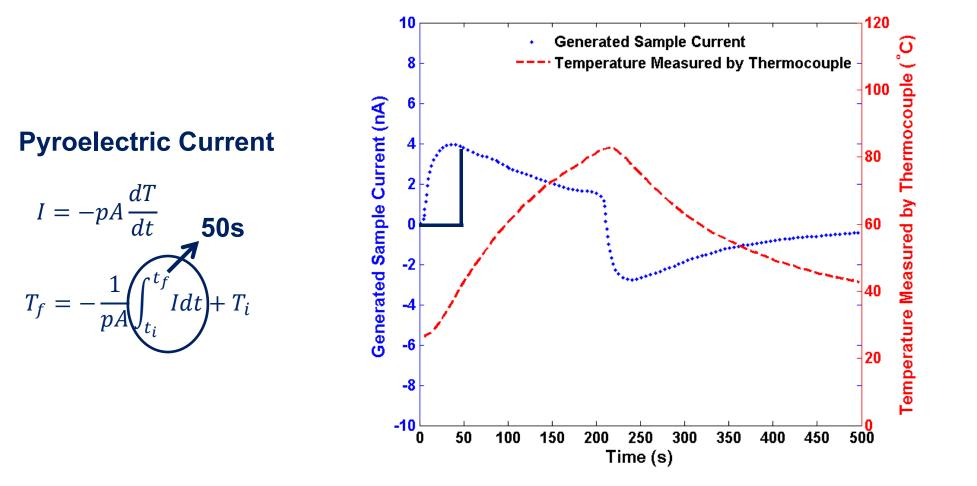
**Pyroelectric Current** 






# **Technical Approach**





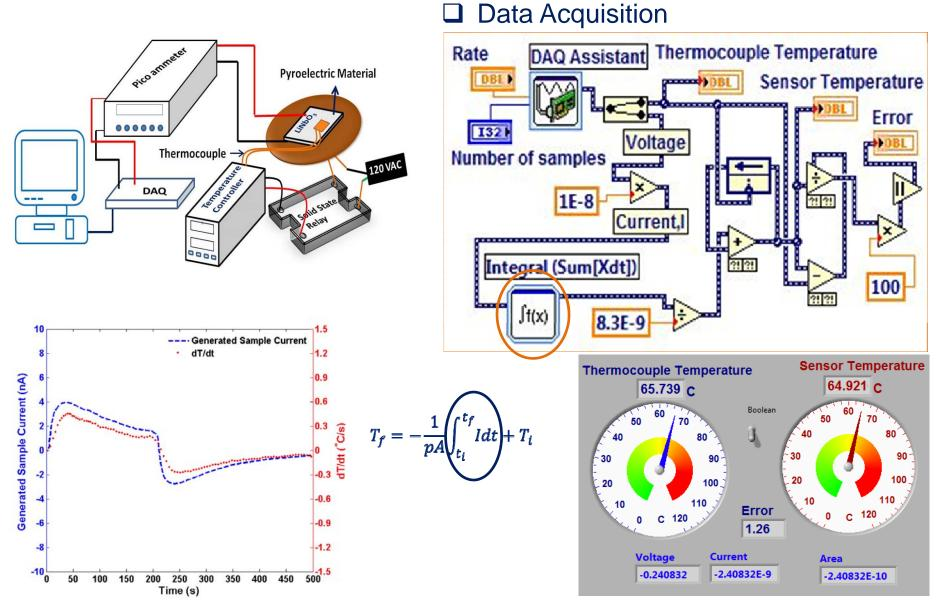
# **Experimental Setup**





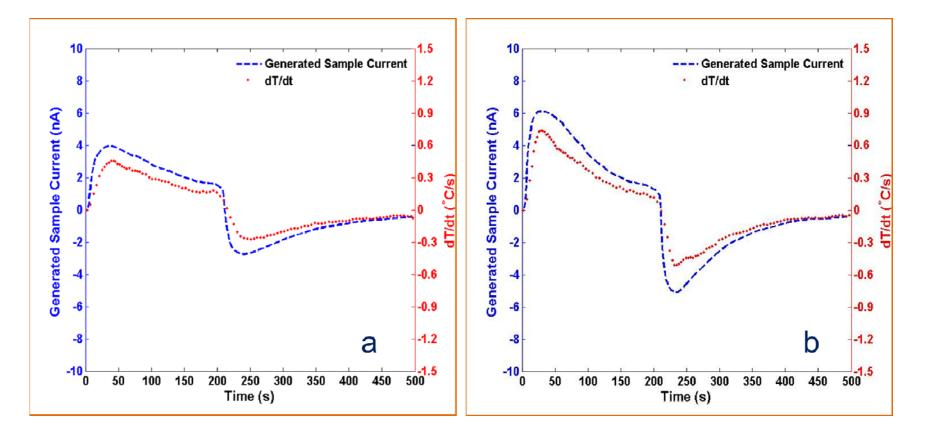
# **Experimental Setup**





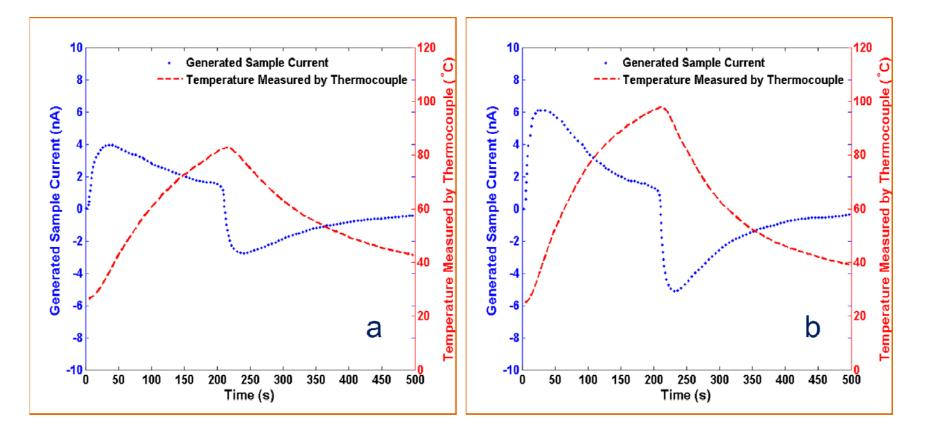
Ricardo Martinez 2016 DOE NETL Project, Pittsburgh PA





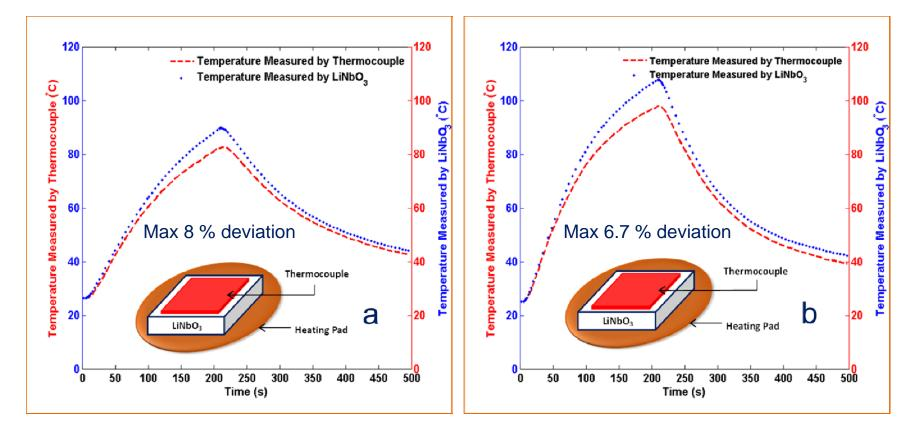
Generated current by LiNbO<sub>3</sub> and rate of temperature change of thermocouple mounted on top of (a) 2 mm and (b) 1 mm thick LiNbO<sub>3</sub>





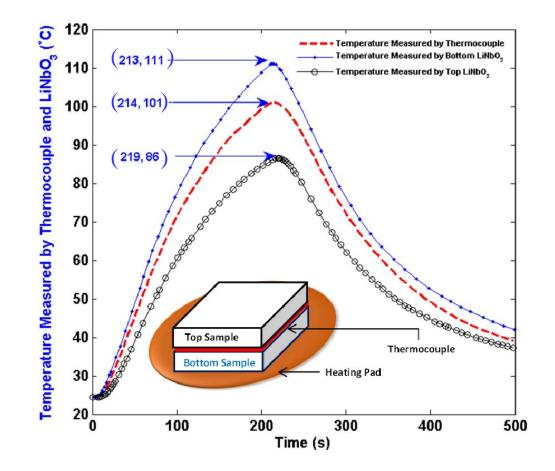
Generated current by LiNbO<sub>3</sub> and temperature of thermocouple mounted on top of (a) 2 mm thick LiNbO<sub>3</sub> and (b) 1 mm thick LiNbO<sub>3</sub>





Temperature measured by thermocouple and (a) 2 mm thick and (b) 1 mm thick LiNbO $_3$ 





Temperature measured by the thermocouple and 1 mm thick sandwich structured LiNbO<sub>3</sub>

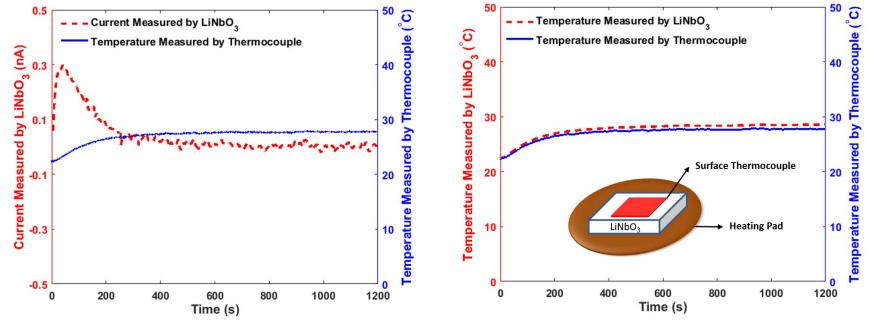


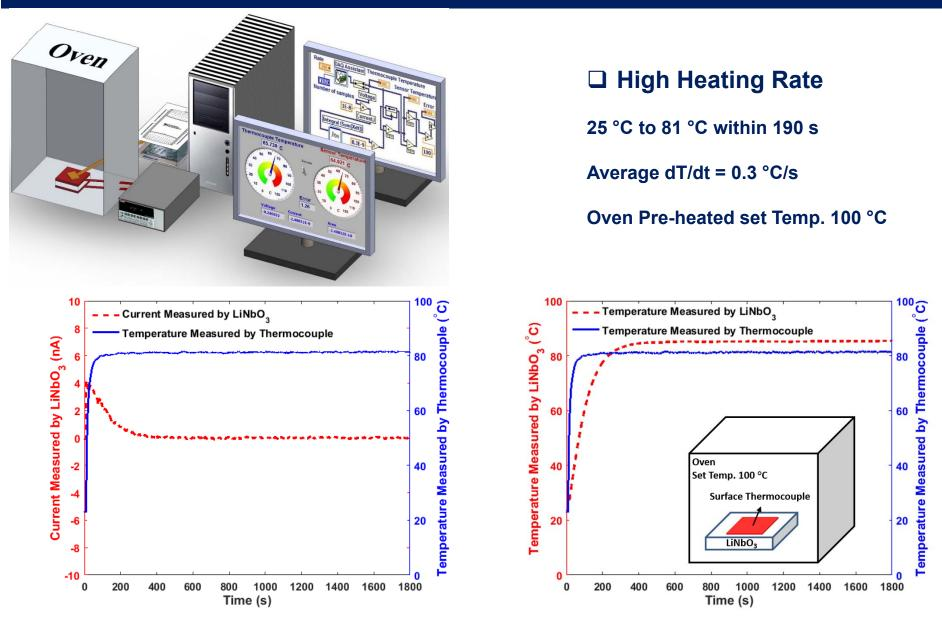


#### □ Slow Heating Rate

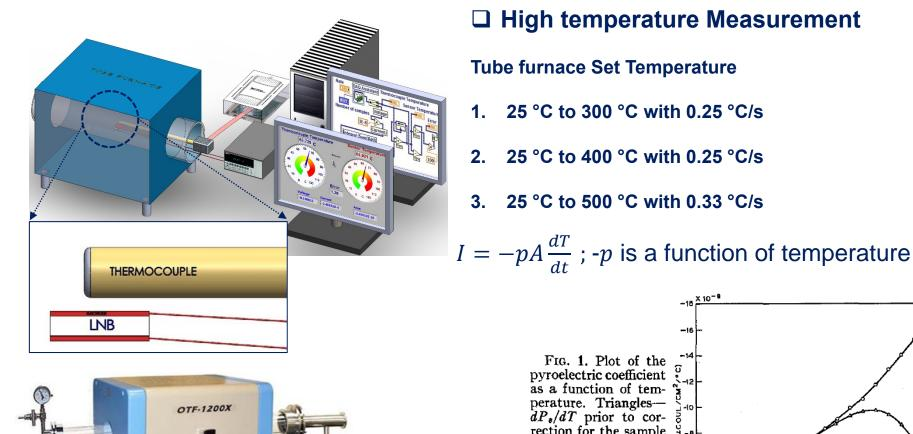
22.50 °C to 27.75 °C within 650 s

Average dT/dt = 0.008 °C/s

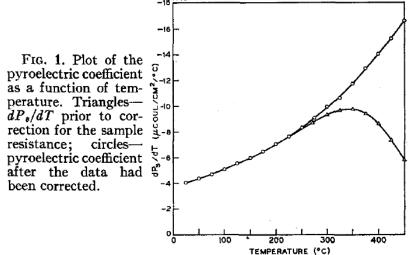




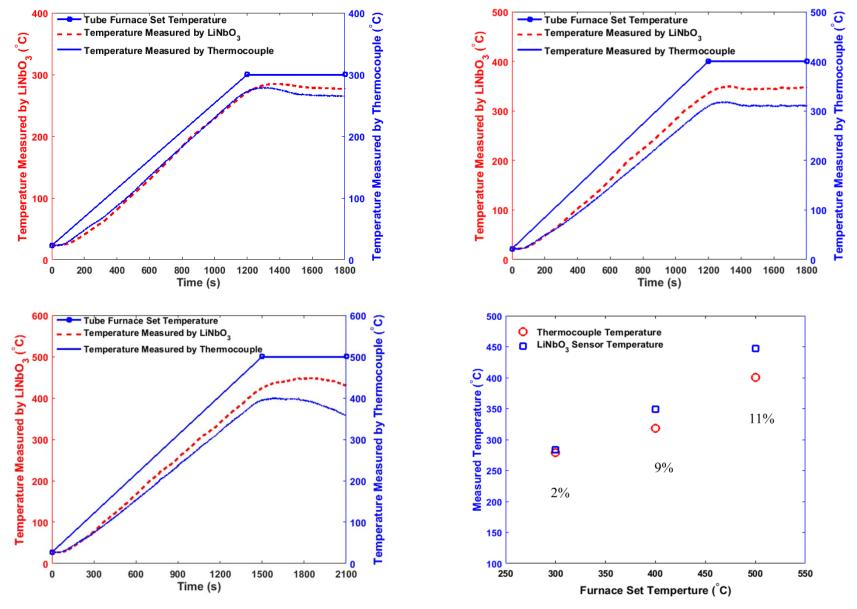






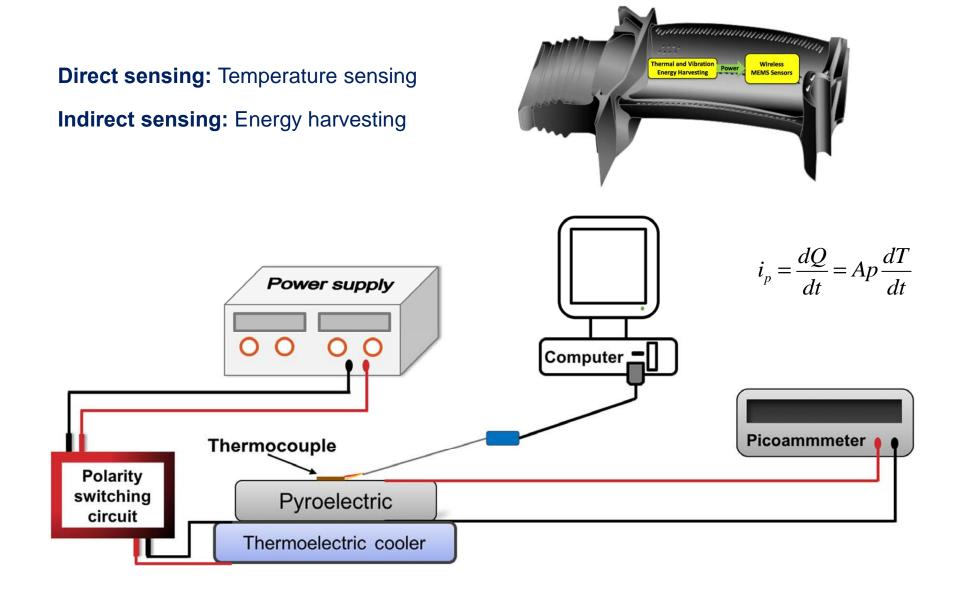


Savage, A. "Pyroelectricity and spontaneous polarization in LiNbO<sub>3</sub>." *Journal of Applied Physics* 37, no. 8 (1966): 3071-3072.



# **Development of Energy Harvesting**

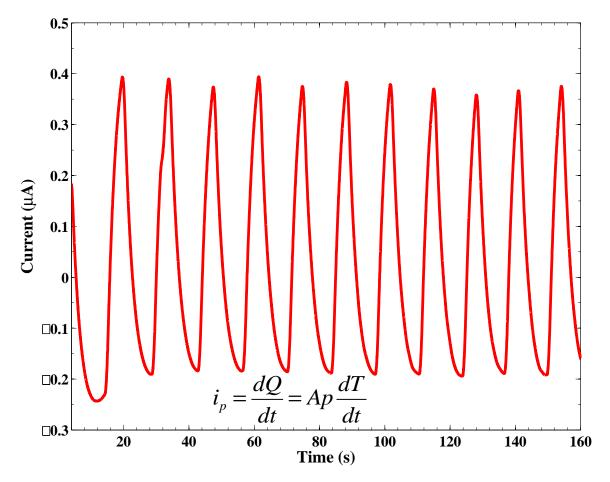




04/19/16

# **Results - Harvesting**

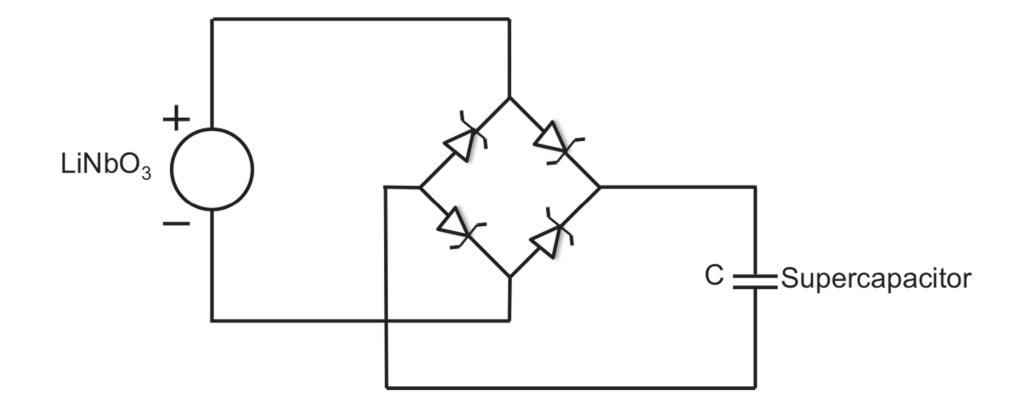




Current generated from LiNbO <sub>3</sub> with continuous heating and cooling

# **Results – Harvesting Circuit**

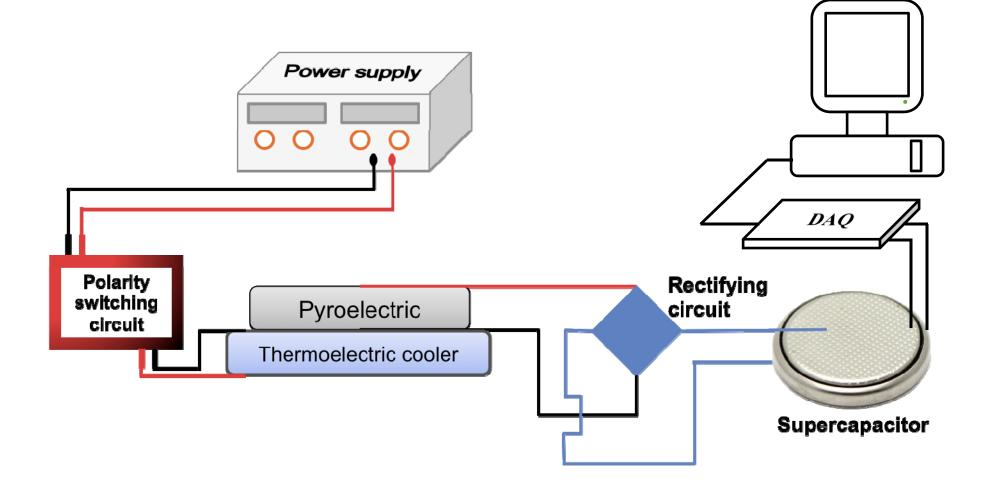




# **Results - Harvesting**



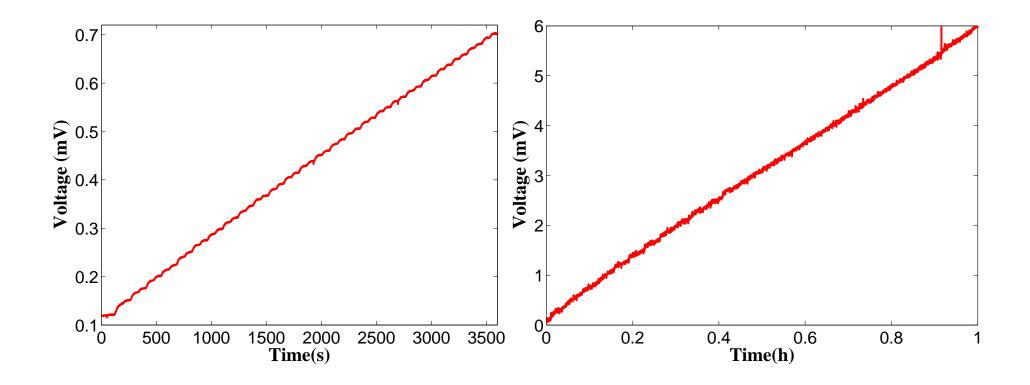
Experimental setup for Supercapacitor charging



# **Results - Harvesting**

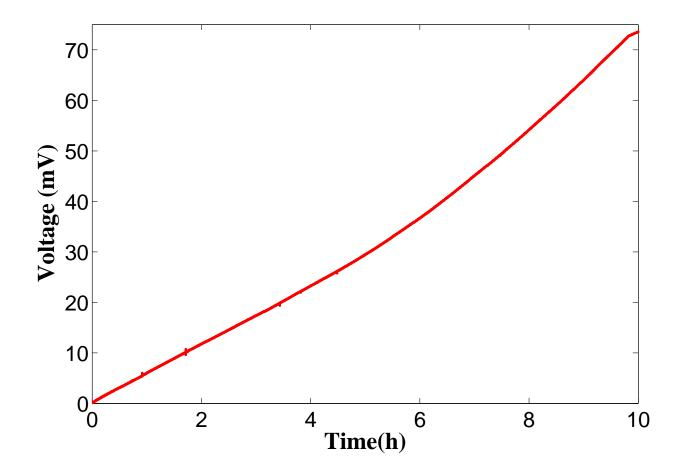


#### Comparison of diode NTE573 (left) vs HFA15TB60PBF (right)





#### Charging commercial supercapacitor with HFA15TB60PBF diode



# **Technical Approach: Wireless Demonstration**



#### Objective 4: Determine the wireless sensing performance in energy systems

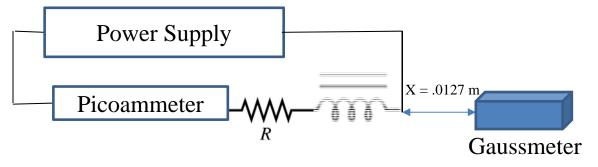


Length .017 m Inner radius .0127 m Outer radius .02413 m Number turns 6740 Magnetic wire resistance 1100 ohm

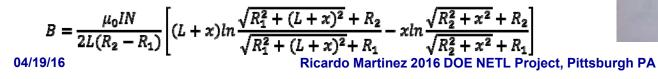
Characterizing the Coil and Gaussmeter

#### No core material Inside the electromagnet

Applied Current.	Measured Field(milligauss)	Expected Field(milligauss)	Error %
2.50E-03	1639.2	1718.4	4.6
1.00E-03	660.5	687.36	3.91
5.00E-04	335.6	343.68	2.35
1.00E-04	77.5	68.74	12.74
5.00E-05	32.8	34.37	4.57
2.50E-05	16.7	17.18	2.79
1.00E-05	7.01	6.87	2.04
5.00E-06	3.8	3.43	10.79
1.00E-06	0.8	0.69	15.94









### □ Challenges

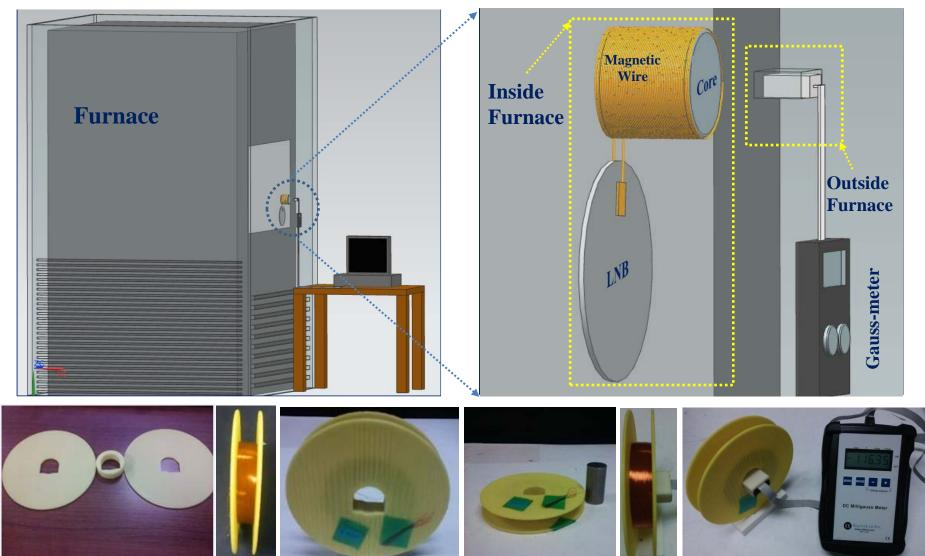
> Low Magnetic field generated in the inductor coil

#### Probable solutions

- Increase the current generated by having a larger sample or stacking multiple samples together
- Proof of wireless sensing concept using PZT-5H for low temperature applications

# **Future Work**

#### Demonstration of wireless sensing mechanism





- □A simple inductance-Hall Sensor based wireless sensing mechanism
- Demonstrate effectiveness of wireless temperature sensing
- □ Energy harvesting at elevated temperature (> 500 °C)
- Optimization of the energy harvesting circuit
- Evaluate different types of energy storage units (regular capacitors and
- supercapacitors) to find out more suitable options for low energy harvesting

# Conclusion



- A lithium niobate ceramic with high Curie temperature (1142 °C) material is selected
- Hall Effect sensor was constructed and tested to measure the magnetic flux remotely through various distances and through various materials
- 1 cm x 1 cm sample of lithium niobate material with two different thicknesses (1mm and 2 mm) were characterized in terms of current generation
- Measured current from lithium niobate is compared with the theoretical current. The comparison satisfies the definition of pyroelectricity
- Pyroelectric current from the lithium niobate ceramic material due its change of temperature is taken into consideration to calculate the sample temperature
- A commercial supercapacitor of 0.2F were charged using the current generated from LiNbO₃
- □ It's possible to improve the amount of energy harvested by improving the harvesting circuit design and circuit elements

### **Publications and Patent**



- 1. Sarker, R., Karim, H., Martinez, R., Love, N. and Lin, Y., "A Lithium Niobate High Temperature Sensor for Energy System Applications," IEEE Sensors, revision in preparation.
- Karim, H., Sarker, M., Shahriar, S., Shuvo, M., Delfin, D., Hodges, D., Tseng, T., Roberson, D., Love, N., and Lin, Y., 2016. "Lead free pyroelectric energy harvesting", Journal of Smart Materials and Structures, in press.
- 3. Sarker, MD, Karim, H., Martinez, R., Delfin, D., Enriquez, R., Shuvo, M., Love, N., and Lin, Y., 2015, **"Temperature measurements using a lithium niobate (LiNbO <sub>3</sub>) pyroelectric ceramic**," Measurement, 75, 104-110.
- 4. US provisional patent, "SYSTEMS AND METHODS FOR WIRELESS TEMPERATURE SENSING"
- Sarker, M., Karim, H., Martinez, R., Delfin, D., Enriquez, R., Shuvo, M., Love, N., and Lin, Y., 2015,
  "Temperature Measurement Using a Lithium Niobate Pyroelectric Ceramic", 5th Southwest Energy Science and Engineering Symposium, April 4, El Paso, TX
- Sarker, M., Sandoval S., Love, N., and Lin, Y., 2014, "Development of a Wireless Temperature Sensor using a Lithium Niobate Pyroelectric Ceramic", 4th Southwest Energy Science and Engineering Symposium, March 22nd, El Paso, TX


# **Acknowledgements**



□ This research was performed with the support of the U. S. Department of Energy advanced fossil resource utilization research under the HBCU/MI program with grant number of **FE0011235** Project Manager: **Richard Dunst** 



#### Student Involvements





# **THANK YOU**