Management of Water from CCS: Life Cycle Water Consumption for Carbon Capture and Storage

Project Number 49607

Christopher Harto Argonne National Laboratory

> U.S. Department of Energy National Energy Technology Laboratory Carbon Storage R&D Project Review Meeting Developing the Technologies and Infrastructure for CCS August 20-22, 2013



### Benefit to the Program

- Program goals being addressed.
  - Develop technologies to improve reservoir storage efficiency while ensuring containment effectiveness.
- Project benefits statement.
  - This work supports the development of active reservoir management approaches by identifying cost effective and environmentally benign strategies for managing extracted brines (Tasks 1 + 2).
  - This work will help identify water related constraints on CCS deployment and provide insight into technology choices that can help reduce these constraints (Task 3)

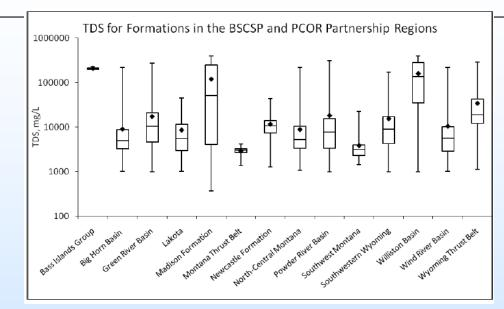
### **Project Overview**: Goals and Objectives

- Task 1 (FY10/11) Analyze geochemical composition of deep saline aquifers, identify viable options for managing extracted water, estimate management costs, and evaluate options for beneficial reuse. (Completed)
- Task 2 (FY11/12) Quantify the environmental costs and benefits of a range of viable extracted water management practices to identify those with the potential to manage extracted brines with the lowest cost and environmental impact. (Completed)
- Task 3 (FY13/14) Quantify the life cycle water consumption from coal electricity production with carbon capture and geological carbon sequestration. The analysis will consider a range of scenarios with different capture and sequestration technologies to assess their relative impact on water resources. (Final Report in Draft)



### Task 1 – Key Findings

- Geochemical composition analyzed for 61 deep saline aquifers identified with potential for geological sequestration
- Potential extracted water management practices identified including multiple beneficial use options based upon existing produced water management practices
- Current cost data obtained and analyzed for existing produced water management practices with potential parallel applications for extracted water management



Management Practice	Cost Range (\$/bbl)*	Cost to CCS (\$/ton CO <sub>2</sub> )
Reverse Osmosis	\$1.00-\$3.50	\$8.80-\$31.00
Thermal Distillation	\$6.00-\$8.50	\$53.00-\$75.00
UIC Injection	\$0.05-\$4.00	\$0.45-\$35.00
Evaporation	\$0.40-\$4.00	\$3.50-\$35.00

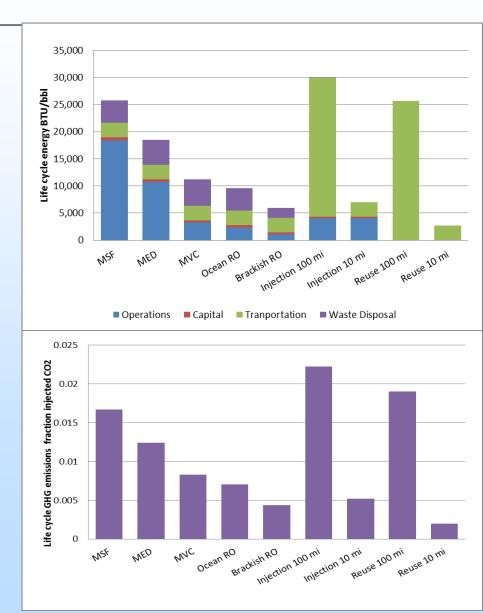
4

\*Quoted costs for produced water management and do not include transportation



### Task 2 – Key Findings

- Hybrid life cycle assessment (LCA) approach used evaluate potential extracted water management practices for:
  - Energy consumption
  - GHG emissions
  - Net water savings
- Extracted water management practices identified which could manage extracted water while emitting less than 1% of the CO2 injected
- Cost of water management was estimated at \$1-3/ton CO2 injected
- Water transportation distance was identified as the primary driver of cost and environmental impact



### Task 3 - LCA Methodology

- Hybrid life cycle assessment (LCA) approach used to compare water consumption across multiple CCUS technology pathways for coal power plants
- Hybrid LCA combines process based LCA approach with economic input-output LCA approach (EIOLCA).
- Process approach (used for direct inputs)
  - Ideal for well-characterized processes
  - Requires lots of specific data
  - Suffers from cut-off error
- EIOLCA approach (used for capital equipment)
  - Suitable for more general processes
  - Only requires cost data
  - Suffers from aggregation error
- Indirect water consumption due to energy consumption and parasitic loads included in analysis

### Task 3 - Processes Evaluated

- Power plants:
  - Subcritical coal with post combustion amine capture
  - Supercritical coal with post combustion amine capture
  - Oxycombustion at subcritical coal plant
  - IGCC with capture
  - Subcritical coal without capture
  - Supercritical coal without capture
  - IGCC without capture
- Transportation, Storage, and Usage
  - Deep saline aquifer
  - Enhanced oil recovery
  - Distance of CO<sub>2</sub> transport to storage

### Task 3 - System Boundaries

- Processes Included in Analysis:
  - Coal Mining (Process)
  - Power Plant Operations (Process)
  - Capture System Operations (Process)
  - Power Plant and Capture System Construction (EIOLCA)
  - CO2 Compression and Transport Energy (Process)
  - Pipeline Construction (EIOLCA)
  - Injection Well Construction and Operations (EIOLCA)
- Processes Excluded:
  - Transportation of fuel
  - Manufacture of chemicals consumed for capture systems and other pollution control processes
  - Decommissioning and waste disposal

### Task 3 - Scenario Parameters

Plant type	SubPC no CCS	SubPC Amine	SuperPC no CCS	SuperPC Amine	IGCC no capture	IGCC w/ capture	Oxyfuel
		Doctor				NETL	Doctor
Source	Doctor 2012	2012	<b>NETL 2010</b>	<b>NETL 2010</b>	NETL 2010	2010	2012
Gross Power Output							
(MW)	483	483	580	663	748	734	483
Net Output (MW)	450	290	550	550	622	543	296
Capacity Factor	0.85	0.85	0.85	0.85	0.8	0.8	0.85
Capture %	0	90%	0%	90%	0	90%	98%
Coal Consumption							
(tonnes/hr)	186	186	186	257	212	221	186
Coal Type	Illinois #6	Illinois #6	Illinois #6	Illinois #6	Illinois #6	Illinois #6	Illinois #6
CO2 Pipeline Flow							
(tonnes/hr)	0	359	0	549	0	458	393
Plant lifetime	40	40	40	40	40	40	40
Power Plant Total Capital							
(\$/kWnet)	1,216	2,268	1,647	2,913	1,987	2,711	2,411
Storage cost (\$/tonne)	10.1	10.1	10.1	10.1	10.1	10.1	10.1
Pipeline cost (\$/tonne)	3.7	3.7	3.7	3.7	3.7	3.7	3.7

Doctor, R., 2012, Future of CCS adoption at existing PC plants: economic comparison of CO<sub>2</sub> capture and sequestration from amines and oxyfuels, ANL/ESD/12-9, July.

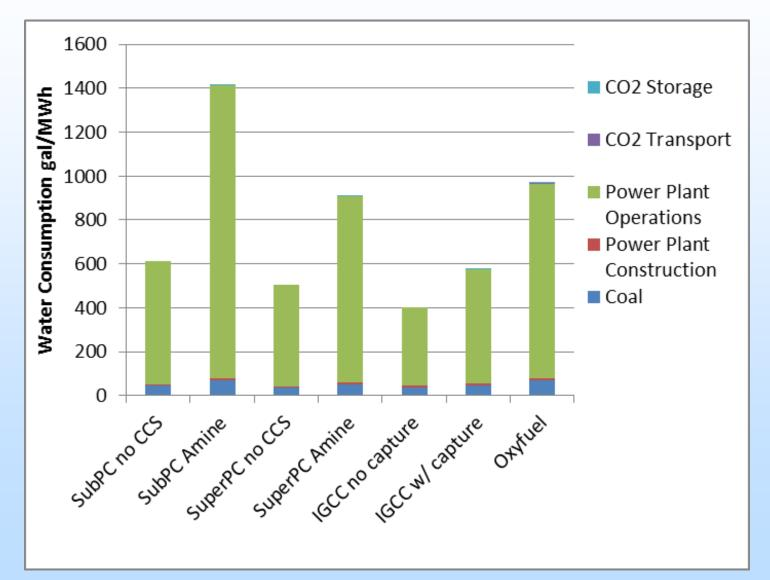
NETL, 2010, Cost and Performance Baseline for Fossil Energy Plants Volume 1: Bituminous Coal and Natural Gas to Electricity, Revision 2, DOE/NETL-2010/1397, November.

### Task 3 - ASPEN Modeling

- Previously developed Aspen models were utilized to evaluate the water footprint of Subcritical PC with and without Amine and Oxyfuel capture systems
- Based upon a new 450 MW Subcricital PC power plant
- Aspen models originally developed for: Doctor, R., 2012, Future of CCS adoption at existing PC plants: economic comparison of CO<sub>2</sub> capture and sequestration from amines and oxyfuels, ANL/ESD/12-9

	Greenfield PC Bo	oiler 450 MW	Greenfield Amine	e CCS 291 MW net	Greenfield Oxyfuel CCS 296 MW net				
SYSTEM	Non Cooling Water Consumption (gal/Mwhnet)	Consumptive Cooling Water (gal/Mwhnet)	Non Cooling Water Consumption (gal/Mwhnet)	Consumptive Cooling Water (gal/Mwhnet)	Non Cooling Water Consumption (gal/Mwhnet)	Consumptive Cooling Water (gal/Mwhnet)			
Boiler/Steam/SCR/Baghouse 450 MW Greenfield	11.0	500	17.0	774	16.7	760			
LSFO - Limestone -Forced Oxidation 450 MW	53.8	N/A	83.3	N/A	81.8	N/A			
Oxyfuel - Air Separation Unit 450 MW						2.2			
Flue Gas Compression 450 MW			N/A	53.6	N/A	10.7			
Dual Alkali 450 MW			0.8	N/A	0.8	N/A			
Amine CCS 450 MW			58.6	335					
CO2 Liquefaction and Pumping 450 MW			(26.6)	39.3	(26.1)	42.1			
Sub Total	64.8	500	133	1,202	73	815			
Total	565	5	13	35	88	<b>8</b> 10			

### LCA Results



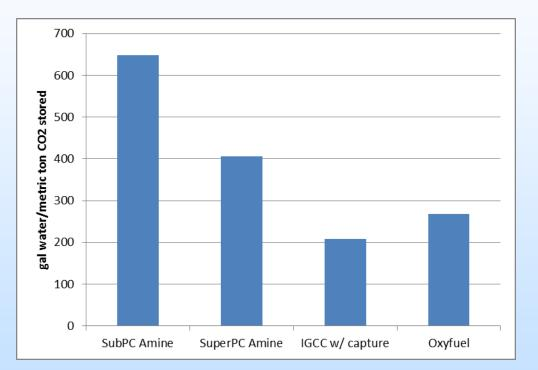
### Sensitivity Analysis

Coal Type										
Coal Type	SubPC Amine	SuperPC Amine	IGCC w/ capture	Oxyfuel						
Illinois #6	71	51	45	69						
Wyodak-Anderson	11	8	7	11						
Pocahontas #3	52	38	33	51						
	F	Pipeline Length								
Pipeline Length	SubPC Amine	SuperPC Amine	IGCC w/ capture	Oxyfuel						
100km	1.2	0.9	0.8	1.2						
500km	9.0	6.3	4.7	8.4						
1000km	17.9	12.5	9.4	16.9						
		Storage Site								
Storage Site	SubPC Amine	SuperPC Amine	IGCC w/ capture	Oxyfuel						
Baseline	3.4	2.7	2.3	3.6						
Low	1.9	1.5	1.3	2.0						
High	5.9	4.8	4.0	6.4						
EOR	0.0	0.0	0.0	0.0						

All values in gal/MWh, italics indicate baseline assumption for analysis 12

### Water Consumption per Ton CO<sub>2</sub> Stored

- The incremental water consumption for CO<sub>2</sub> capture and storage was calculated (gal/ton)
- Water consumption for same power plant without capture subtracted from water consumption for power plant with capture divided by the volume of CO<sub>2</sub> stored
- Technology choice can play a significant role in reducing the water impact of carbon emissions reductions
- This metric provides a direct quantification of the tradeoff between emissions reduction and water consumption



#### **Can Water Extraction Offset Increased Water Demand?**

- Extraction of water from deep saline aquifers has been proposed as a means to provide operational benefits to CO<sub>2</sub> storage operations
  - increased storage capacity, higher injectivity, improved reservoir control, lower CO2 leakage risk, and reduced area of review
- It may also present an opportunity to help offset the increased water demand of CCUS
- Challenges:
  - Treatment Cost (\$1-3/ton CO2 stored)
  - Transportation Distance

	SubPC Amine	SuperPC Amine	IGCC w/ capture	Oxyfuel
Total Water Demand For Power (gal/MWh)	1420	910	580	970
Incremental Water Demand of CCUS (gal/MWh)	800	410	175	360
Potential water extracted 1:1 ratio (gal/MWh)	460	370	310	490
Fraction of total water demand	0.32	0.41	0.53	0.51
Fraction of incremental water demand	0.58	0.90	1.77	1.36

### Task 3 - Conclusions

- This analysis shows that technology choice for CCUS can play a significant role in the amount of water consumed by future clean coal generation
- IGCC was found to be by far the most water-efficient CCUS technology
- Overall the power plant and capture system operations account for the vast majority of water consumption in all scenarios (~90%)
- Water extraction has the potential to offset a significant fraction of the incremental water demand for CCUS for most technology pathways.

### Accomplishments to Date

- A wide range of extracted water management practices have been evaluated both qualitatively and quantitatively
- Multiple extracted water management practices have been identified as likely to be both economically and environmentally viable
  - Reverse Osmosis
  - Mechanical Vapor Compression
  - Direct Reuse
  - Injection for Disposal or Hydrological Purposes
- The water impact of a wide range of CCUS pathways have been evaluated and the potential to mitigate that impact through water extraction has been examined

## Summary

- Key Findings
  - Water extraction and management is likely to be possible with manageable CO<sub>2</sub> emissions, parasitic energy loads.
  - CCUS adds significantly to the water consumption of coal electricity production, however technology choice can significantly reduce that burden
  - Water extraction and re-use for cooling has the potential to more than offset the incremental water demand for capture for some system configurations
- Future Plans
  - The existing funded tasks have been completed
  - Proposal submitted to more closely examine the economics of water extraction and management

### Appendix

These slides will not be discussed during the presentation, but are mandatory

# **Organization Chart**

- PI:
  - Christopher Harto
- Other Researchers
  - John Veil, Retired (Task 1 only)
  - Richard Doctor, Retired (Task 3 only)
  - Robert Horner (Task 3 only)
  - Ellen White (Task 3 only)

### Gantt Chart

Task	FY10			FY11			FY12				FY13			FY14					
T USK	Milestone Description	Q1	Q2	Q3	Q4	Q1	Q2	Q3	Q4	Q1	Q2	Q3	Q4	Q1	Q2	Q3	Q4	Q1	Q2
Task 1 - Extracted Water from CCS	Qualitative assessment of options for managing extracted water based upon		<b>(</b>																
	produced water mangament practices																		
Task 2 - Extracted Water from CCS:	Quantification of the life cycle envirionmental costs																		
Environmental Cost/Benefit Analysis	and benefits of different extracted water management scenarios.																		
Task 3 - Extracted Water	Quantification of the life cycle water																		
from CCS: Water LCA	consumption for electricity production from coal generation with carbon sequestration																		

# Bibliography

#### Technical Reports

- Harto, C.B, 2014, "Quantitative Assessment of Options for Managing Brines Extracted from Deep Saline Aquifers Used for Carbon Storage" Prepared for the US DOE National Energy Technologies Program by Argonne National Laboratory, ANL/EVS/TM-14/1, February.
- Harto, C.B., and J.A. Veil, 2011, "Management of Water Extracted from Carbon Sequestration Projects," Prepared for the US DOE National Energy Technology Laboratory Carbon Sequestration Program by Argonne National Laboratory, ANL/EVS/R-11/1, January.

Conference Papers

- Harto, C., E. White, R. Horner, and J. Schroeder, 2014, "Technology Choice and Water Consumption for Carbon Capture and Storage," Proceedings of the ASME 2014 Power Conference, Baltimore, MD, July 28-31.
- Veil, J.A., Harto, C.B., and A.T. McNemar, 2011, "Management of Water Extracted From Carbon Sequestration Projects: Parallels to Produced Water Management," SPE 140994, Presented at SPE Americas E&P Health, Safety, Security and Environmental Conference, Houston, Texas, 21–23 March 2011.

Conference Presentations

- Harto, C., E. White, R. Horner, and J. Schroeder, 2014, "Life Cycle Water Consumption for Carbon Capture and Storage: The Impact of Technology Choice," presented at the 13th Annual Conference on Carbon Capture & Sequestration, Pittsburgh, PA, April 28-May 1.
- Harto, C.B., 2012, "Quantifying the Environmental Costs of Managing Brines Extracted from Deep Saline Aquifers Used for Carbon Storage," presented at the 11th Annual Conference on Carbon Capture & Sequestration, Pittsburgh, PA, April 30 - May 3.
- Harto, C.B., 2011, "Environmental Costs of Managing Geological Brines Produced or Extracted During Energy Development," presented at the International Petroleum and Biofuels Environmental Conference, Houston, TX, November 8-10.
- Harto, C.B., 2011, "Environmental Costs of Managing Geological Brines Produced or Extracted During Energy Development," presented at the Groundwater Protection Council Annual Forum, Atlanta, GA, September 25-28.